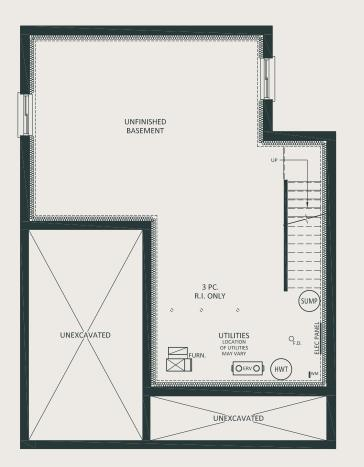
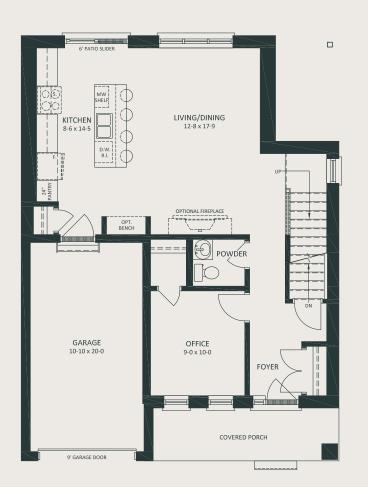
# THE JASMINE LOT 28

## SINGLE-DETATCHED

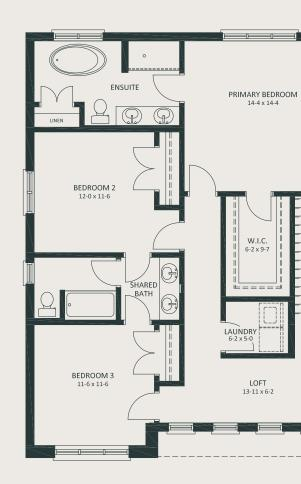
#### BASEMENT



#### MAIN FLOOR



#### SECOND FLOOR



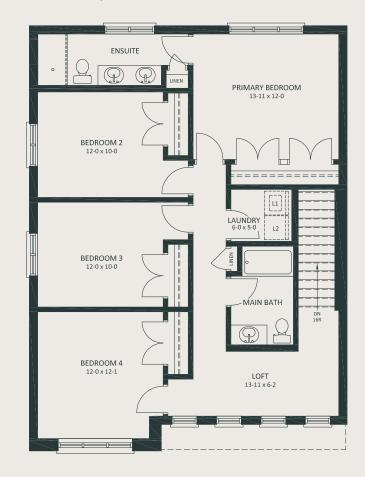
#### 3 BED (OPT. 4), 2.5 BATH

### FINISHED LIVING SPACE: 1,902 SQ FT





#### ALTERNATE SECOND FLOOR (4 Bedroom Layout)



All drawings and renderings are an artist's concept and may vary slightly from the final product. E. & O.E. Actual usable floor space may vary from stated area, and square footage has been calculated based on usable living space according to the Tarion rules. Home plan placement is pre-determined by Site Plan Approval with the City of London, layout may be reverse of the floorplans showing. Drawings may show optional features which may not be included in the base price.